# The BIG Picture Annual Summary Details

Toggle Fullscreen mode with this button above



7/20/16 Starts at 9am

GREEN= Completed D&G (2015)

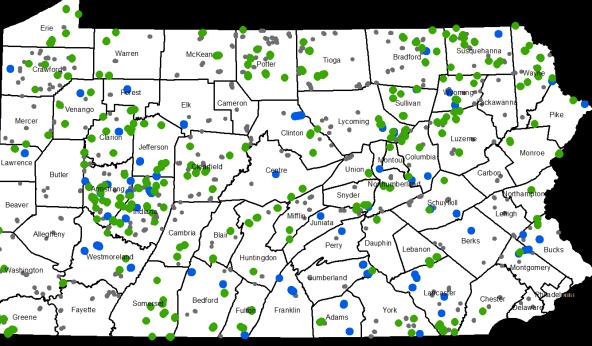
**BLUE** = Completed LVR (2015)

**GREY**= Contract

(as of 2/26/2016, both D&G and LVR)



# Use Chat box to ask Questions



If you are reading this, then you are successfully seeing the webinar video. In addition to audio on the webinar, we have opened a phone conference line to allow attendees to listen and ask questions directly: **866-823-7699**. Please use either the webinar audio or conference line, but not both (will produce feedback).

Audio also available via phone: 866-823-7699



Toggle Fullscreen mode with this button above





Participant phone lines will be muted until after initial presentation

Audio also available via phone: 866-823-7699

#### **Annual Summary Report Details**

# Purpose:

Pause a minute, step back, and look at the big picture of what is being done by the Program.



#### **Annual Summary Report Details**


# **Downloads:**

- Annual Report (you should have receive hard copies)
- Deliverables Summary (new document only handed out at LVR sharing sessions)

Audio also available via phone: 866-823-7699

#### **Annual Summary Report Details**





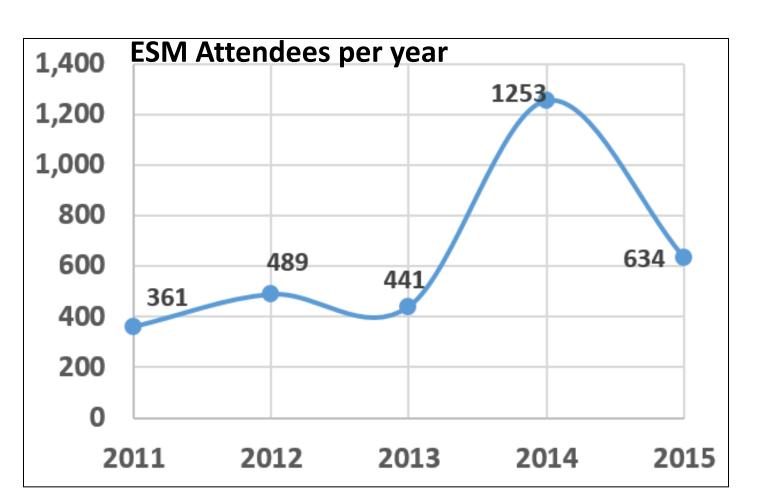




- ESM Trainings
- QAQC
- GIS
- Project Spending
- Project Deliverables

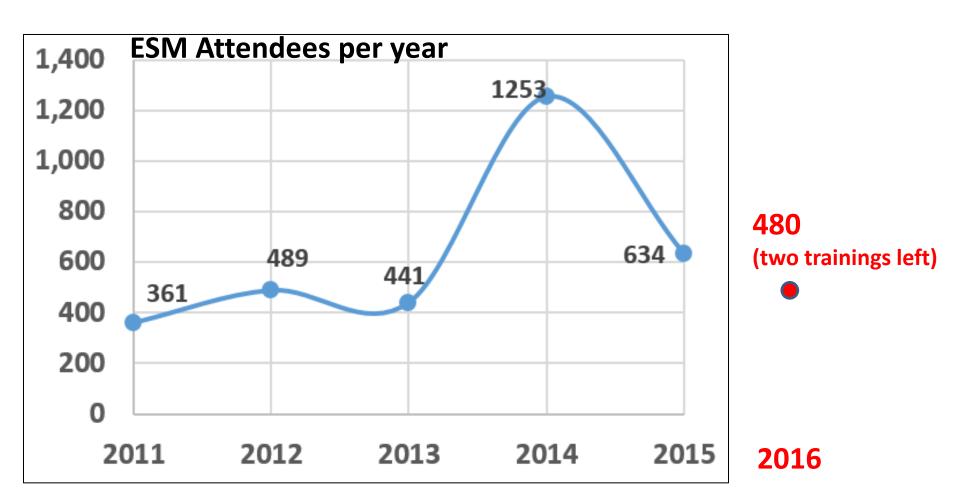
Audio also available via phone: 866-823-7699

- ESM Trainings
  - Large bump in attendance in 2014



# ESM Trainings

- Large bump in attendance in 2014
- Attendance settling down to "new normal"?



# ESM Trainings

- Likely 12 will be scheduled for 2017.
- Will do further updates this winter.
- Will incorporate more LVR pictures.
- Will work with Education/Outreach advisory group.

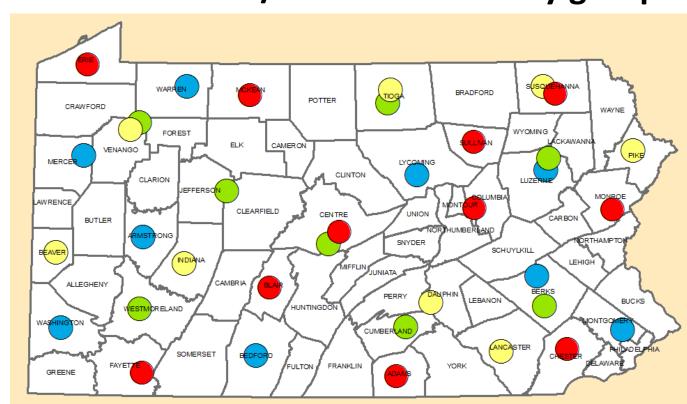
# **ESM** Locations













- ESM Trainings
- QAQC
- GIS
- Project Spending
- Project Deliverables

Audio also available via phone: 866-823-7699

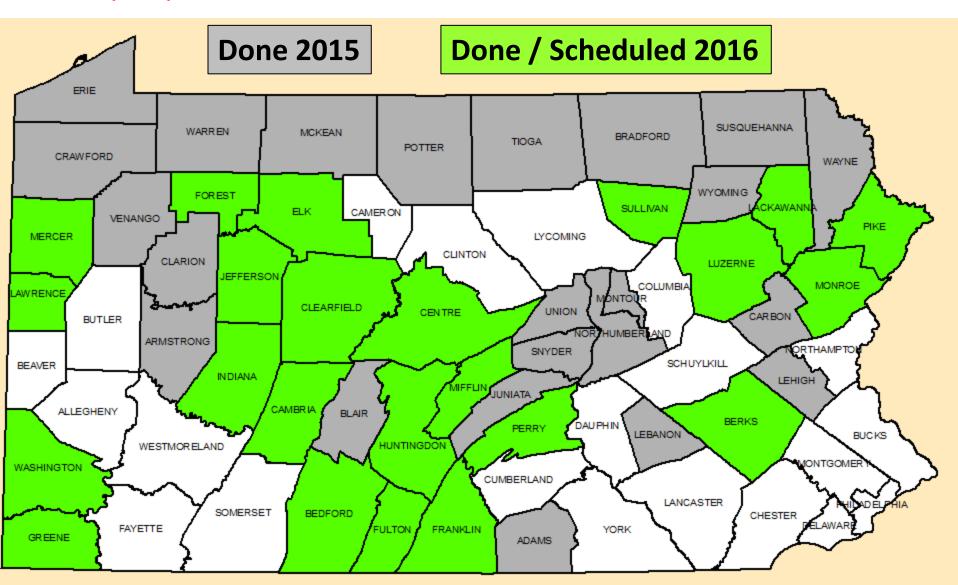
ASR Details QAQC

# QAQC

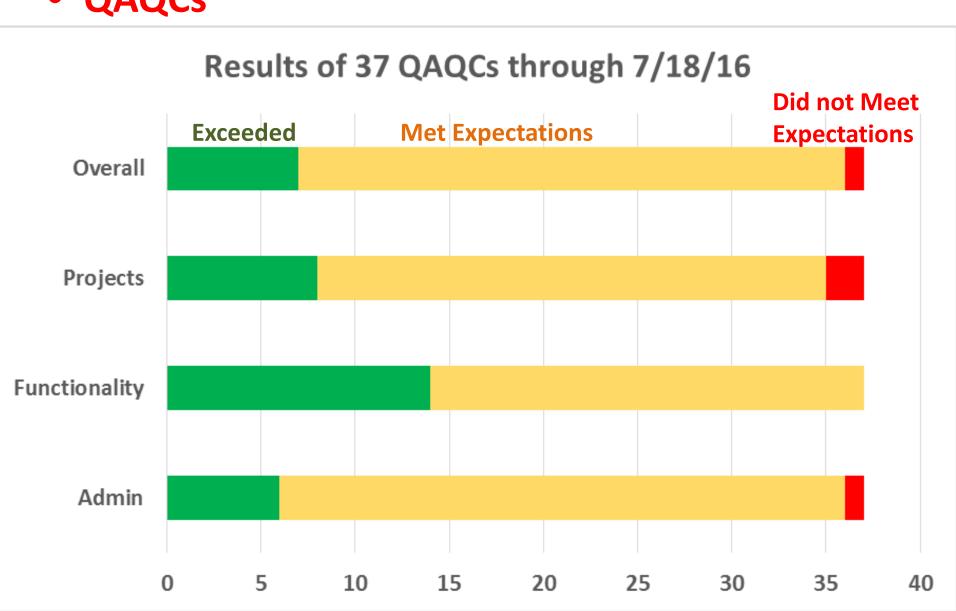
- Goal of ~20-22 each year.
- Three-year cycle to reach each county.
- Likely change in procedures for next round.

Audio also available via phone: 866-823-7699

# QAQC



**QAQCs** 





- ESM Trainings
- QAQC
- GIS
- Project Spending
- Project Deliverables

Audio also available via phone: 866-823-7699

ASR Details GIS

#### GIS

- Preliminary programming done fall 2015
- All districts trained and submitted annual report for 2015.
- Training available 9/27 before workshop.
- Currently in System
  - \$60 Million in completed projects (DnG & LVR combined)
  - \$24 Million in contracted projects (DnG & LVR combined)

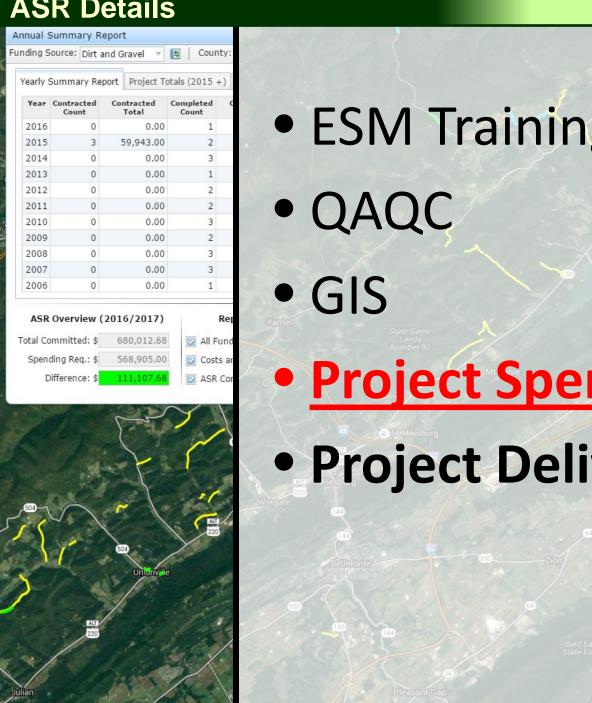
Audio also available via phone: 866-823-7699

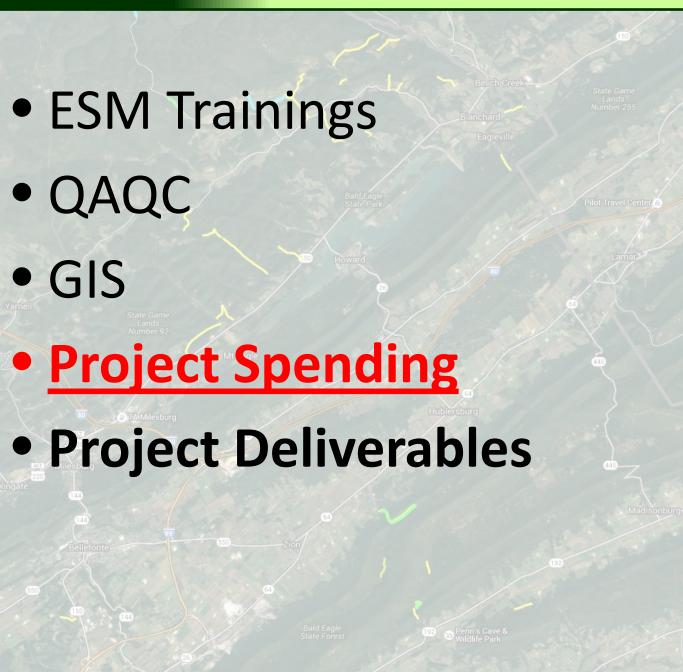
#### GIS Public Data Viewer

- Online June 2016
- Allows anyone to access mapping system
- All base layers and mapping functionality available
- Limited data availability
  - Locations
  - Pictures
  - Only Basic Data Accessible for projects
    - Road name, length, township, completed date
    - Project Completion Report deliverables.
    - Statistics by county or municipality
    - No financial data
    - No potential projects

Updating your GIS:

How often do you update your GIS?





# Project Spending

Note that with non-lapsing funding, and projects spanning multiple years, annual summaries by year are not exact, but still paints an overall picture of spending trends

Dirt and Gravel

# \$35,000 \$30,000 \$25,000 \$20,000 \$15,000 \$5,000 \$-

2013

2014

2015

2016

2012

2010

2011

Dirt and Gravel Projects	2011-14 Average	2015		
Contracts Complete	171	248		
Spent on Completed Contracts	\$3 M	\$7.5 M		
Avg. Contract Value	\$17,700	\$30,200		
*Currently Under Contract (2/2016)	~\$4 M	\$13 M		

#### Dirt and Gravel

- Average contract amount increased 58% in 2015
- From \$13 M committed in Feb, to \$19 M today.

reported through 7/14/16

Dirt and Gravel Projects	2011-14 Average	2015	2016
Contracts Complete	171	248	26
Spent on Completed Contracts	\$3 M	\$7.5 M	\$0.5 M
Avg. Contract Value	\$17,700	\$30,200	
*Currently Under Contract (2/2016)	~\$4 M	\$13 M	\$19 M 413 contracts



- D&G Project Spending
  - \$37 M allocated in 2014-15 and 2015-16
    - \$30 M spent and committed
      - \$19M contracted
      - \$8 M spent (completed)
      - \$3M spent education/outreach
    - ~81% spent and committed

#### Low Volume

2015 average contract value 75% of D&G contract

Paved LVR Projects	2015
Contracts Complete	67
Spent on Completed Contracts	\$1.5 M
Avg. Contract Value	\$22,800
*Currently Under Contracts (2/26/2016)	\$2 M

#### Low Volume

- 2015 average contract value 75% of D&G contract

reported

- From \$2 M committed in Feb, to \$5 M today.

		through 7/14/16	
Paved LVR Projects	2015	2016	
Contracts Complete	67	15	
Spent on Completed Contracts	\$1.5 M	\$0.3 M	
Avg. Contract Value	\$22,800		
*Currently Under Contracts (2/26/2016)	\$2 M	\$5 M 144 contracts	

- LVR Project Spending
  - \$15 M allocated in 2014-15 and 2015-16
    - \$8 M spent and committed
      - \$5 M contracted
      - \$2 M spent (completed)
      - \$1 M spent education/outreach
    - ~53% spent and committed

#### Combined

- \$52 M allocated in 2014-15 and 2015-16
  - ~73% spent and committed
    - ~81% D&G spent and committed
    - ~53% LVR spent and committed

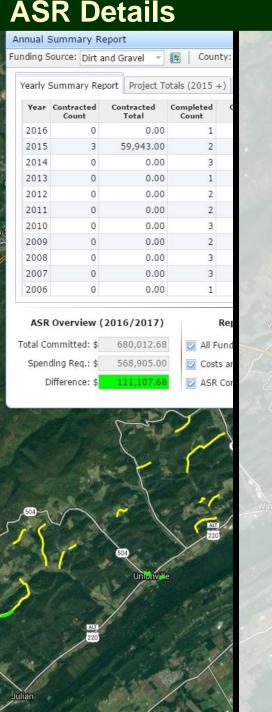
In-kind

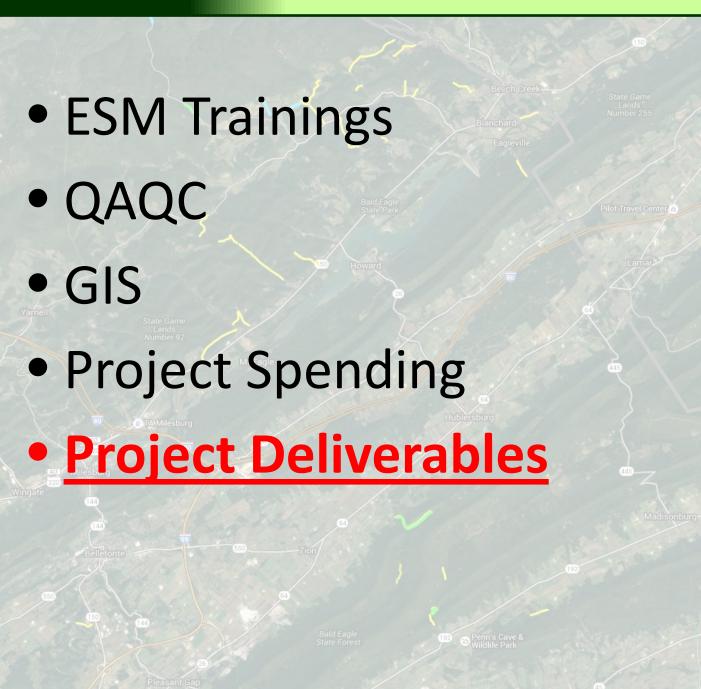
- Dirt and Gravel
  - Historically at ~\$0.50 per \$1
  - 2015 was \$0.42 per \$1
- Low Volume
  - 2015 was \$0.60 per \$1

ASR Details GIS

Would you be interested in a webinar/training on advanced GIS functions, so you could pull similar data for your county?

Audio also available via phone: 866-823-7699





- D&G Deliverables for 2015 (248 contracts)
  - 139,000 tons of Driving Surface Aggregate placed (~42 miles)
  - 271 Drainage pipes replaced
  - 415 New drainage pipes installed
  - 200,000 tons of road fill(9,000 tri-axle trucks)
  - 41 Stream-crossing structures replaced

# LVR Deliverables for 2015 (67 contracts)

- ~4.5 miles of asphalt / tar and chip
- 98 Drainage pipes replaced
- 121 New drainage pipes installed
- 13 Stream-crossing structures replaced

# Deliverables Summary

Dirt, Gravel, and Low Volume Road Maintenance Program - 2015 Annual Report Deliverables

3/15/2016

How to read: in 262 completed D&G contracts in 2015, a total of 227 turnouts were installed on 73 different projects. 28% of completed contracts reporeted at least 1 turnout installed.

note: 10,000 sqyd =~ 1 mile @ 18'		262 contracts done			73 contracts done		
		DIRT	AND GR	AVEL	P	AVED LV	R
Practic	UNIT	Total Reported	# of Projects Reporting	% of Projects Reporting	Total Reported	# of Projects Reporting	% of Projects Reporting
Ditch Improvements/Outlets							
Turn Outs Installe	#	227	73	28%	16	9	12%
New Cross Pipes Installe	#	434	125	48%	98	30	41%
Cross Pipes Replace	#	348	104	40%	121	30	41%
Through the Bank Pipe	s #	15	10	4%	2	2	3%
Road Base							
Road Fill Adde	tons	206,027	128	49%	18,036	20	27%
Full Dept	sqyd	21,500	2	1%	24,136	6	8%
Geo Separation Fabri	c sqyd	82,822	45	17%	5,403	8	11%
Under Drain Adde	ft ft	59,298	65	25%	20,635	23	32%
French Mattresses Constructe	sqyd	3,818	15	6%	1,182	4	5%
Road Banks							
Soil Pinnin	g sqyd	175	1	0%	-	0	0%
Geo Stabilized Ban	k #	1,514	4	2%	13,945	6	8%
Road-Stream Interface							
High Water Bypas	s #	6	5	2%	-	0	0%
In-stream Stab. Structure		26	8	3%	10	6	8%
Bioengineerin		1,359	7	3%	33	1	1%
Stream Crossings Replace	#	41	34	13%	13	11	15%
Off Right-of-Way Improvements							
Diversion Swales Constructe		3,501	13	5%	1,560	6	8%
Bank Benche	_	728	3	1%	160	1	1%
Through Drain		8	5	2%	1	1	1%
Access Drainage Improvement	s #	37	14	5%	20	7	10%
Road Surface Stabilized							
DSA Place		140,839	113	43%	-	0	0%
Sealed Surfac	- 17	744	2	1%	51,389	23	32%
Broad Based Dip	_	11	6	2%	-	0	0%
Grade Break	_	40	19	7%	2	1	1%
Dust Suppressant Use		108,851	8	3%	240	2	3%
Structural Storm Water Improvem	_						
Infiltratio	sqyd	2,291	3	1%	1,426	3	4%
Vegetative Management							
Select Thinning/Prunin	_	63,138	39	15%	4,075	5	7%
Seeding/Mulchin	_	81,750	95	36%	51,389	23	32%
OTHE	R #		32	12%		22	30%
		DIDT	AND GR	AMEL		AVED IV	D

DIRT AND GRAVEL PAVED LVR
262 contracts done 73 contracts done

# Deliverables Summary

Dirt, Gravel, and Low Volume Road Maintenance Program - 2015 Annual Report Deliverables

3/15/2016

How to read: in 262 completed D&G contracts in 2015, a total of 227 turnouts were installed on 73 different projects. 28% of completed contracts reporteed at least 1 turnout installed. 262 contracts done 73 contracts done note: 10,000 sqyd =~ 1 mile @ 18' **DIRT AND GRAVEL PAVED LVR** % of # of % of # of Total Total UNIT Practice **Projects Projects Projects Projects** Reported Reported Reporting Reporting Reporting Reporting Ditch Improvements/Outlets Turn Outs Installed 227 73 28% 16 12% # 9

	note: 10,000 sqyd =~ 1 mile @ 18'		262 contracts done			73 contracts done		
			DIRT	AND GR	AVEL	P	AVED LV	R
	Practice	UNIT	Total Reported	# of Projects Reporting	% of Projects Reporting	Total Reported	# of Projects Reporting	% of Projects Reporting
Dit	ch Improvements/Outlets							
	Turn Outs Installed	#	227	73	28%	16	9	12%
N	lew Cross Pipes Added	#	434	125	48%	98	30	41%
	Cross Pipes Replaced	#	348	104	Nave			l%
	Through the Bank Pipes	<b>5</b> #	15	10	ivew	crosspi	pes add	ea <sub>%</sub>
Ro	ad Base				on	45% of	project	S
	Road Fill Added	tons	206,027	128		1070 01		1%
	Full Depth	sqyd	21,500	2	1%	24,136	6	8%
	Geo Separation Fabrio	sqyd	82,822	45	17%	5,403	8	11%
	Under Drain Added	ft	59,298	65	25%	20,635	23	32%
	French Mattresses Constructed	sqyd	3,818	15	6%	1,182	4	5%
Ro	ad Banks							
	Soil Pinning	sqyd	175	1	0%	-	0	0%
	Geo Stabilized Banl	( #	1,514	4	2%	13,945	6	8%
Ro	ad-Stream Interface							
	High Water Bypass	<b>5</b> #	6	5	2%	-	0	0%
	In-stream Stab. Structures	6 #	26	8	3%	10	6	8%
	Bioengineering	<b>s</b> qyd	1,359	7	3%	33	1	1%
	Stream Crossings Replaced	#	41	34	13%	13	11	15%

	note: 10,000 sqyd =~ 1 mile @ 18'		262	contracts (	done	e 73 contracts done			
			DIRT	<b>DIRT AND GRAVEL</b>			PAVED LVR		
	Practi	ce <i>UNIT</i>	Total Reported	# of Projects Reporting	% of Projects Reporting	Total Reported	# of Projects Reporting	% of Projects Reporting	
Dit	ch Improvements/Outlets								
	Turn Outs Installe	d #	227	73	28%	16	9	12%	
	New Cross Pipes Installe	ed #	434	125	48%	98	30	41%	
	Cross Pipes Replace	ed #	348	104	40%	121	30	41%	
	Through the Bank Pipe	es #	15	10	4%	2	2	3%	
Ro	ad Base								
	Road Fill Added	tons	206,027	128	49%	18,036	20	<b>27</b> %	
	Full Dept	<b>h</b> sqyd	21,500	2	1 0/10	ore fill th	on DCA	0.0	
	Geo Separation Fabr	ic sqyd	82,822	45	1 1/10	ne illi tr	ian DSA	on _	
	Under Drain Adde	e <b>d</b> ft	59,298	65	2.	D&G p	roiects		
	French Mattresses Constructe	e <b>d</b> sqyd	3,818	15	6				
Ro	ad Banks								
	Soil Pinnir	n <b>g</b> sqyd	175	1	0%	-	0	0%	
	Geo Stabilized Bar	nk #	1,514	4	2%	13,945	6	8%	
Ro	ad-Stream Interface								
	High Water Bypa	ss #	6	5	2%	-	0	0%	
	In-stream Stab. Structure	es #	26	8	3%	10	6	8%	
	Bioengineerir	ng sqyd	1,359	7	3%	33	1	1%	
	Stream Crossings Replace	ed #	41	34	13%	13	11	15%	

	note: 10,000 sqyd =~ 1 mile @ 18'		262	contracts o	done	73 contracts done		
			DIRT	AND GR	RAVEL	P	AVED LV	R
	Practice	UNIT	Total Reported	# of Projects Reporting	% of Projects Reporting	Total Reported	# of Projects Reporting	% of Projects Reporting
Dit	ch Improvements/Outlets							
	Turn Outs Installed	#	227	73	28%	16	9	12%
	New Cross Pipes Installed	#	434	125	48%	98	30	41%
	Cross Pipes Replaced	#	348	104	40%	121	30	41%
	Through the Bank Pipes	#	15	10	4%	2	2	3%
Ro	Road Base							
	Road Fill Added	tons	206,027	128	49%	18,036	20	27%
	Full Depth	sqyd	21,500	2	1%	24,136	6	8%
	Geo Separation Fabric	sqyd	82,822	45	N/I	nine al E	الم ما الم	%
	Under Drain Added	ft	59,298	65	IVII	inimal F	uii aept	n %
	French Mattresses Constructed	sqyd	3,818	15		Reclam	ation	6
Ro	ad Banks							
	Soil Pinning	sqyd	175	1	0%	-	0	0%
	Geo Stabilized Bank	#	1,514	4	2%	13,945	6	8%
Ro	ad-Stream Interface							
	High Water Bypass	#	6	5	2%	-	0	0%
	In-stream Stab. Structures	#	26	8	3%	10	6	8%
	Bioengineering	sqyd	1,359	7	3%	33	1	1%
	Stream Crossings Replaced	#	41	34	13%	13	11	15%

	note: 10,000 sqyd =~ 1 mile @ 18'		262	contracts o	done	73 contracts done		
			DIRT	AND GR	RAVEL	PA	AVED LV	R
	Practice	UNIT	Total Reported	# of Projects Reporting	% of Projects Reporting	Total Reported	# of Projects Reporting	% of Projects Reporting
Dit	ch Improvements/Outlets							
	Turn Outs Installed	#	227	73	28%	16	9	12%
	New Cross Pipes Installed	#	434	125	48%	98	30	41%
	Cross Pipes Replaced	#	348	104	40%	121	30	41%
	Through the Bank Pipes	#	15	10	4%	2	2	3%
Roa	Road Base							
	Road Fill Added	tons	206,027	128	49%	18,036	20	27%
	Full Depth	sqyd	21,500	2	1%	24,136	6	8%
	Geo Separation Fabric	sqyd	82,822	45	17%	5,403	8	11%
	Underdrain Added	ft	59,298	65	<b>25%</b>	20,635	23	<b>32</b> %
	French Mattresses Constructed	sqyd	3,818	15	1//	1 1/2 0	forcios	6
Ro	ad Banks				1/2	1 - 1/3 o	i projec	
	Soil Pinning	sqyd	175	1		use unde	erdrain	6
	Geo Stabilized Bank	#	1,514	4	-/-	10/0 10		<b>/</b> 6
Roa	ad-Stream Interface							
	High Water Bypass	#	6	5	2%	-	0	0%
	In-stream Stab. Structures	#	26	8	3%	10	6	8%
	Bioengineering	sqyd	1,359	7	3%	33	1	1%
	Stream Crossings Replaced	#	41	34	13%	13	11	15%

	note: 10,000 sqyd =~ 1 mile @ 18'		262	contracts o	lone	73 contracts done		
			DIRT	AND GR	AVEL	PA	AVED LV	R
	Practice	UNIT	Total Reported	# of Projects Reporting	% of Projects Reporting	Total Reported	# of Projects Reporting	% of Projects Reporting
Dit	ch Improvements/Outlets							
	Turn Outs Installed	#	227	73	28%	16	9	12%
	New Cross Pipes Installed	#	434	125	48%	98	30	41%
	Cross Pipes Replaced	#	348	104	40%	121	30	41%
	Through the Bank Pipes	#	15	10	4%	2	2	3%
Ro	Road Base							
	Road Fill Added	tons	206,027	128	49%	18,036	20	27%
	Full Depth	sqyd	21,500	2	1%	24,136	6	8%
	Geo Separation Fabric	sqyd	82,822	45	17%	5,403	8	11%
	Under Drain Added	ft	59,298	65	25%	20,635	23	32%
	French Mattress	sqyd	3,818	15	6%	1,182	4	<b>5</b> %
Ro	ad Banks					Cue se ele N	1-44	
	Soil Pinning	sqyd	175	1	C	French N	viattres	5
	Geo Stabilized Bank	#	1,514	4	2	under-u	itilized?	
Ro	ad-Stream Interface							
	High Water Bypass	#	6	5	2%	-	0	0%
	In-stream Stab. Structures	#	26	8	3%	10	6	8%
	Bioengineering	sqyd	1,359	7	3%	33	1	1%
	Stream Crossings Replaced	#	41	34	13%	13	11	15%

#### **Deliverables**

note: 10,000 sqyd =~ 1 mile @ 18'		262	contracts o	one 73 contracts done			one
					P	AVED LV	R
Practi	ce <i>UNIT</i>	Total Reported	# of Projects Reporting	% of Projects Reporting	Total Reported	# of Projects Reporting	% of Projects Reporting
Ditch Improvements/Outlets							
Turn Outs Install	ed #	227	73	28%	16	9	12%
New Cross Pipes Install	ed #	434	125	48%	98	30	41%
Cross Pipes Replac	ed #	348	104	40%	121	30	41%
Through the Bank Pip	es #	15	10	4%	2	2	3%
Road Base	Road Base						
Road Fill Add	ed tons	206,027	128	49%	18,036	20	27%
Full Dep	th sqyd	21,500	2	1%	24,136	6	8%
Geo Separation Fab	ric sqyd	82,822	45	17%	5,403	8	11%
Under Drain Add	ed ft	59,298	65	25%	20,635	23	32%
French Mattresses Construct	ed sqyd	3,818	15	6%	1,182	4	5%
Road Banks							
Soil Pinni	<b>ng</b> sqyd	175	1	0%	-	0	0%
Geo Stabilized Ba	nk #	1,514	4	Mini	mal in-st	tream v	vork
Road-Stream Interface				IAIIIII		v	VOIK
High Water Bypa	iss #	6	5	2%	-	0	0%
In-stream Stab. Structur	es #	26	8	3%	10	6	8%
Bioengineeri		1,359	7	3%	33	1	1%
Stream Crossing Repla	ced	41	34	13%	13	11	<b>15%</b>

14% of projects replace stream crossing

			-					
Of	f Right-of-Way Improvements							
	Diversion Swales Constructed	ft	3,501	13	5%	1,560	6	8%
	Bank Benches	ft	728	3	1%	160	1	1%
	Through Drains	#	8	5	2%	1	1	1%
	Access Drainage Improvements	#	37	14	5%	20	7	10%
Rο	ad Surface Stabilized		Ļ					
DSA Placed		140,839	113	43%	-	0	0%	
	Sealed Surface	sqyd	744	2	1%	51,389	23	32%
	Broad Based Dips	#	11	6	2%	-	0	0%
	Grade Breaks	#	40	19	7%	2	1	1%
	Dust Suppressant Used	sqyd	108,851	8	3%	240	2	3%
Str	uctural Storm Water Improvemer	nts						
	Infiltration	sqyd	2,291	3	1%	1,426	3	4%
Ve	getative Management							
	Select Thinning/Pruning	ft	63,138	39	15%	4,075	5	7%
	Seeding/Mulching	sqyd	81,750	95	36%	51,389	23	32%
	OTHER	#		32	12%		22	30%

<b>DIRT AND GRAVEL</b>	PAVED LVR
262 contracts done	73 contracts done

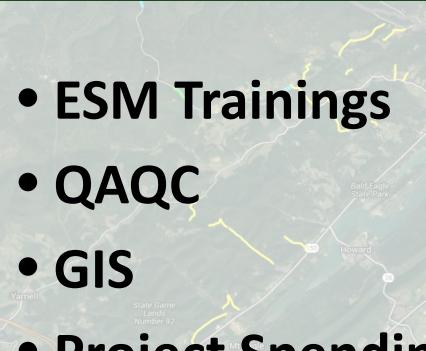
					_	_	_		
Off	f Right-of-Way Improvements								
	Diversion Swales Constructed	ft	3,501	13	5%	1,560	6	8%	
	Bank Benches	ft	728	3	1%	160	1	1%	
	Through Drains	#	8	5	2%	1	1	1%	
	<b>Access Drainage Improvements</b>	#	37	14	5%	20	7	10%	
Ro	ad Surface Stabilized								
	DSA Placed	tons	140,839	113	43%	-	0	0%	
	Sealed Surface	sqyd	744	2	1%	51,389	23	32%	
	Broad Based Dips	#	11	6	2%	-	0	0%	
	Grado Broaks	#	40	19	7%	2	1	1%	
Dust Suppressant			108,851	8	3%	240	2	3%	
Str	uctural Storm Water Improveme				national laboration and the second				
	Infiltration	sqyd	2,291	3	Minimal dust suppressant				
Vegetative Management									
	Select Thinning/Pruning	ft	63,138	39	15%	4,075	5	7%	
	Seeding/Mulching	sqyd	81,750	95	36%	51,389	23	32%	
	OTHER	#		32	12%		22	30%	

<b>DIRT AND GRAVEL</b>	PAVED LVR
262 contracts done	73 contracts done

			-					
Of	f Right-of-Way Improvements							
	Diversion Swales Constructed	ft	3,501	13	5%	1,560	6	8%
	Bank Benches	ft	728	3	1%	160	1	1%
	Through Drains	#	8	5	2%	1	1	1%
	Access Drainage Improvements	#	37	14	5%	20	7	10%
Ro	ad Surface Stabilized							
	DSA Placed	tons	140,839	113	43%	-	0	0%
	Sealed Surface	sqyd	744	2	1%	51,389	23	32%
	Broad Based Dips	#	11	6	2%	-	0	0%
	Grade Breaks	#	40	19	7%	2	1	1%
	Dust Suppressant Used	sqyd	108,851	8	3%	240	2	3%
Structural Storm Water Improvements		nts						
	Infiltration	sqyd	2,291	3	1%	1,426	3	4%
Vegetative Management								
	Select Thinning/Pruning	ft	63,138	39	15%	4,075	5	7%
	Seeding/Mulching	savd	81,750	95	36%	51,389	23	32%
	OTHER			32	<b>12%</b>		22	30%

DIRT AND GRAVEL	PAVED LVR
262 contracts done	73 contracts done





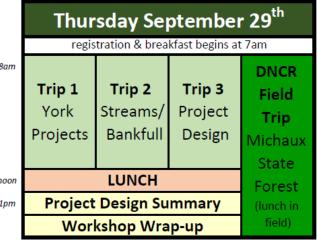
- Project Spending
- Project Deliverables

•WORKSHOP

- 2016 Annual Workshop
  - Sep 27-29, York PA
  - Registration available this week or next

	Tuesday Sep	tember 27 <sup>th</sup>		
	registration open 8am - 1pm, and 5pm-8pm			
9am	GIS Training for Conservation District	OPTIONAL DAY		
noon	LUNCH		n	
1pm	Admin Training for Conservation Districts	Field Trip: Lancaster Urban LVRs (optional, 50 attendees max)	1	
5pm	Ice-breaker reception			

Wedn	esday S	eptemb	er 28 <sup>th</sup>			
regis	tration & brea	kfast begins at	: 7am			
	Welcome	and Intro				
Class 1	Class 2	Class 3	DCNR			
Class 4	Class 5	Class 6	discussion			
Class 1	Class 2	Class 3				
Class 4	Class 5	Class 6				
	LUN	ICH		,		
Trip 1	Trip 2	Trip 3				
York	Streams/	Project				
Projects	Bankfull	Design				
Vendor Reception						
Banquet / Tailgate						



~2:30pm