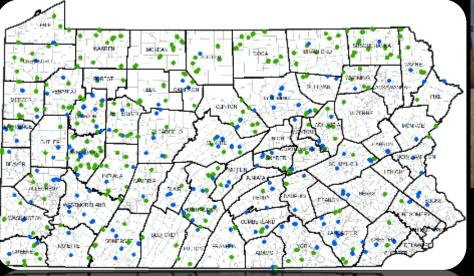
DGLVR Webinar 2018 Annual Summary

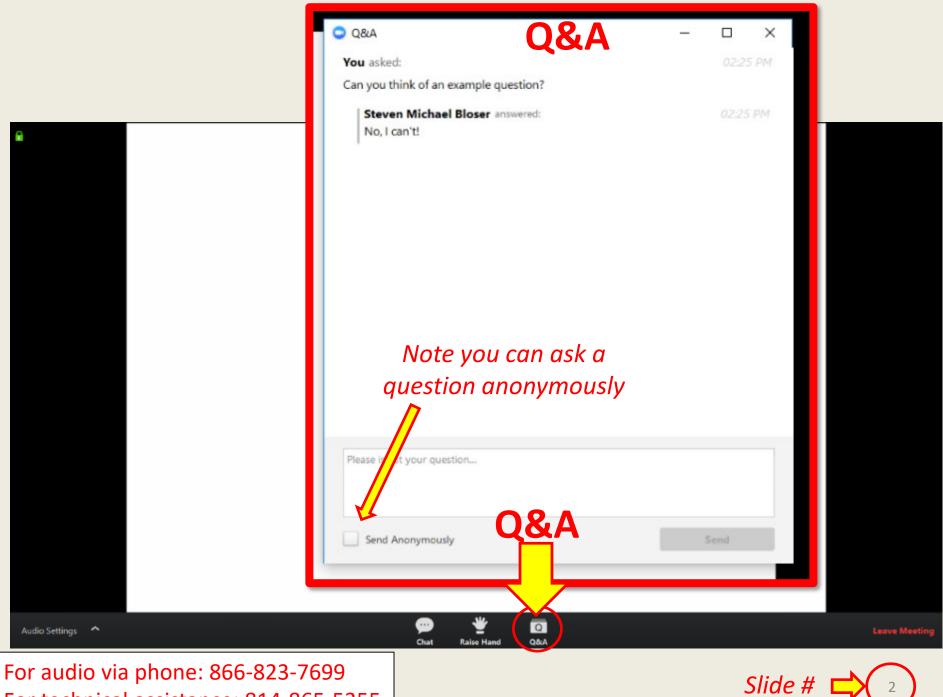


3/6/2019 Starts at 9am

If you are reading this, then you are successfully seeing the webinar video. Webinar audio should be automatic through your computer, and options can be accessed in the "audio options" button on the bottom left. If you are having audio issues, or are in a location where listening via phone is preferable, audio is also available on the CDGRS conference line at: 866-823-7699.

For technical assistance, call: 814-865-5355





For technical assistance: 814-865-5355

Purpose:

Pause a minute, step back, and look at the big picture of what is being done by the Program.



A lot of figures and stats coming up fast:

- Webinar recording and ppt slides
 available at <u>www.dirtandgravelroads.org</u>
 Drinted Annual Summary Depart available
- Printed Annual Summary Report available soon.

Annual Summary Report Details

FI	unding S	iource: Dirt a	and Gravel 👻	S Coun	ty:
	Yearly s	Summary Rej	port Project To	otals (2015 -	+)
	Year	Contracted Count	Contracted Total	Completed Count	(
	2016	0	0.00	1	
	2015	3	59,943.00	2	
	2014	0	0.00	3	
	2013	0	0.00	1	
	2012	0	0.00	2	
	2011	0	0.00	2	
	2010	0	0.00	3	
	2009	0	0.00	2	
	2008	0	0.00	3	
	2007	0	0.00	3	
	2006	0	0.00	1	

ASR Overview (2	ASR Overview (2016/2017)		
Total Committed: \$	680,012.68	🔽 All Fund	
Spending Req.: \$	568,905.00	🔽 Costs ar	
Difference: \$	111,107.68	ASR Cor	

ESM Trainings

Pilot Travel Center

Project Spending



Project Deliverables

Audio also available via phone: 866-823-7699 For assistance, call: 814-865-5355

Bald Eagle State Fore: Penn's Cave & Wildlife Park

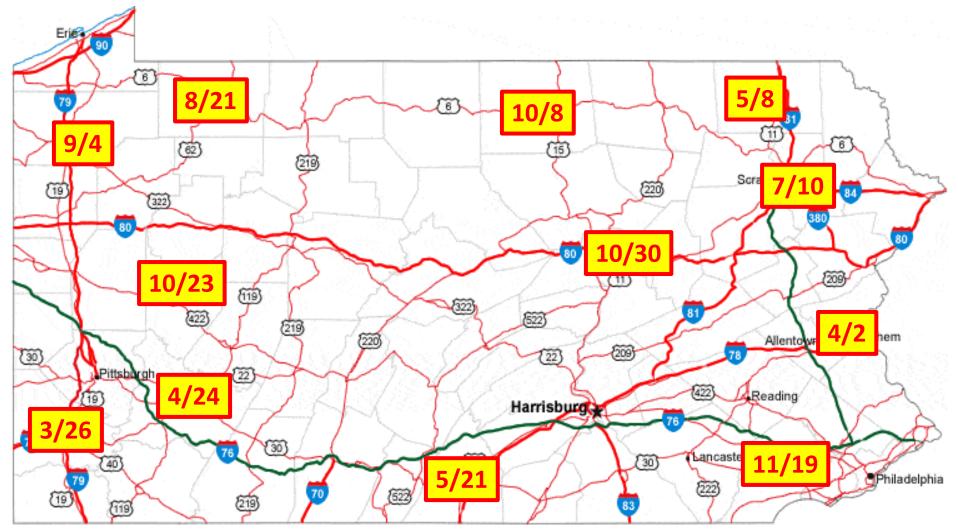
DGLVR Update

Annual Summary Report

DGLVR Program

ESM Trainings

2019 ESM Trainings

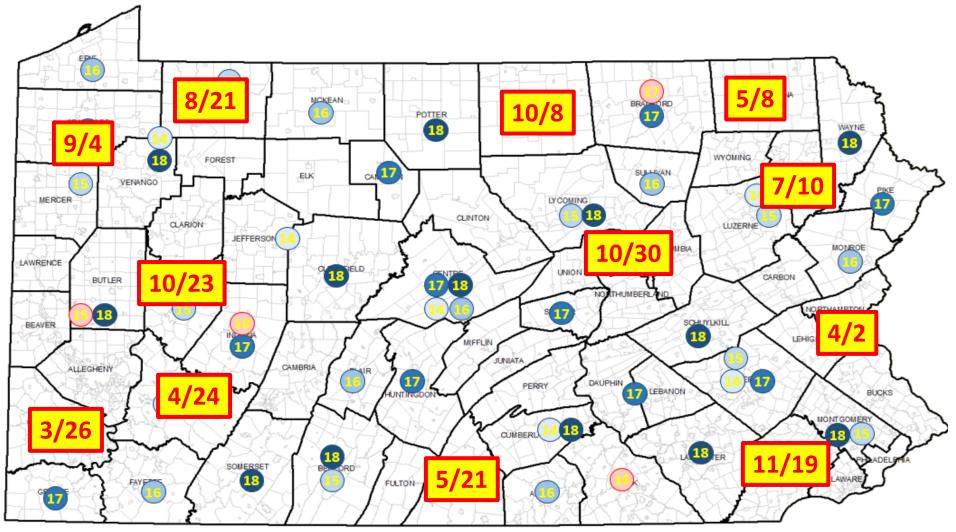


For audio via phone: 866-823-7699 For technical assistance: 814-865-5355

DGLVR Program

ESM Trainings

2019 ESM Trainings



For audio via phone: 866-823-7699 For technical assistance: 814-865-5355

ESM Trainings

ESM Trainings:

3/26-27: Washington 4/2-3: Northampton 4/24-25: Westmoreland 5/8-9: Susquehanna 5/21-22: Franklin 7/10-11: Lackawanna 8/21-22: Warren 9/4-5: Crawford 10/8-9: Tioga 10/23-24: Armstrong 10/30-31: Montour 11/19-20: Chester

Schedule is updated and registration is open for all courses at <u>www.dirtandgravelroads.org</u>



ESM Changes for 2019

- Major updates to "Surface Drainage" and "Surface Maintenance" to condense, update, and reduce repetition
- Minor updates to "Banks", "Ditches", "Off-ROW", and "Streams"
- Incorporation of many new project pictures throughout

Annual Summary Report Details

Fun	iding S	ource: Dirt a	and G	ravel 👻	S Cour	ity:	
Y	Yearly Summary Report Project Totals (2015 +						
	Year	Contracted Count	Contracted Total		Completed Count	4	
	2016	0		0.00	1		
	2015	3	5	9,943.00	2		
	2014	0		0.00	3		
	2013	0		0.00	1		
	2012	0		0.00	2		
	2011	0		0.00	2		
	2010	0		0.00	3		
	2009	0		0.00	2		
	2008	0		0.00	3		
	2007	0		0.00	3		
	2006	0		0.00	1		

• ESM Trainings

Pilot Travel Center

ASR Overview (2	2016/2017)	Rep
Total Committed: \$	680,012.68	🔽 All Fund
Spending Req.: \$	568,905.00	🔽 Costs ar
Difference: \$	111,107.68	ASR Cor

Project Spending



Project Deliverables

Audio also available via phone: 866-823-7699 For assistance, call: 814-865-5355

Bald Eagle State Fore: Penn's Cave & Wildlife Park

• GIS

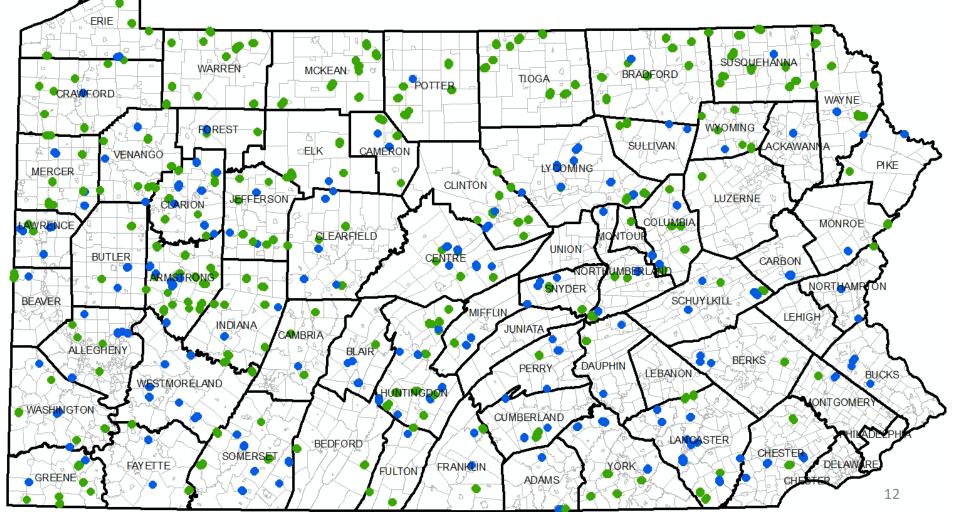
- All Annual Reports done by Jan 25th
- Currently in System: \$128 \$160 million spent/committed
 - **\$98 \$124 Million in completed projects** (DnG & LVR combined)
 - \$30 \$35 Million in contracted projects (DnG & LVR combined)

Audio also available via phone: 866-823-7699 For assistance, call: 814-865-5355

Contracts Completed in 2018:

262 Dirt and Gravel 168 Paved LVR

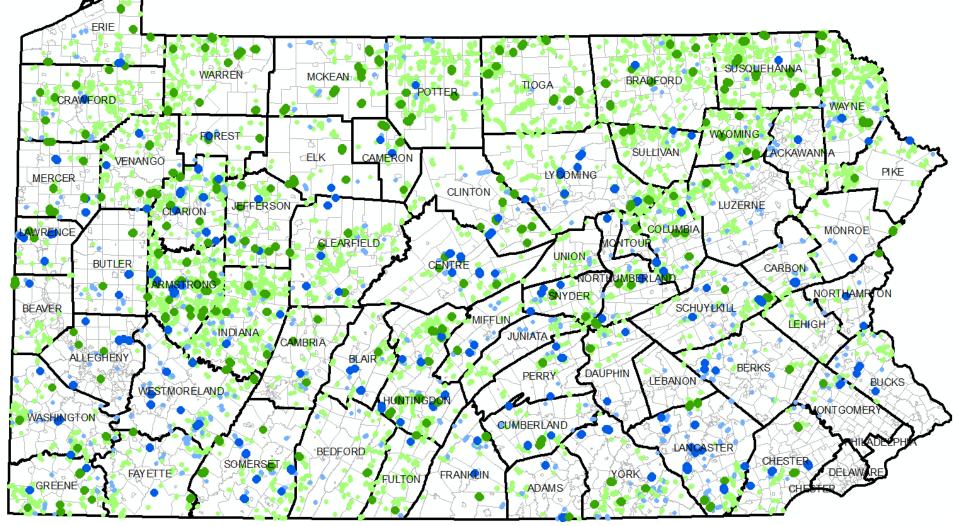




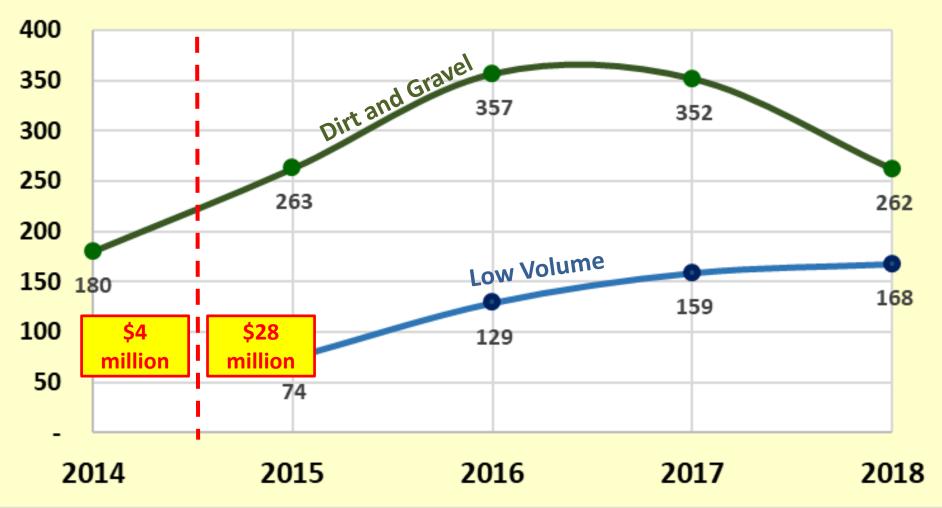
Contracts Completed since 1998:

4,300 Dirt and Gravel 530 Paved LVR





Contracts Complete per year



DnG Contracts decreased...but...

Spending

Project Grant Spending per Year \$18 \$4 million \$28 million \$16 \$15.7 M \$14 \$15.5 M Dirt and Gravel su \$12 الا \$10 \$13.7 M \$8 \$7.6 M Low Volume \$6 \$7.0 M \$5.6 M \$4 \$3.8 M **\$2**_{\$3.0 M} \$1.6 M \$-2018 2014 2015 2016 2017

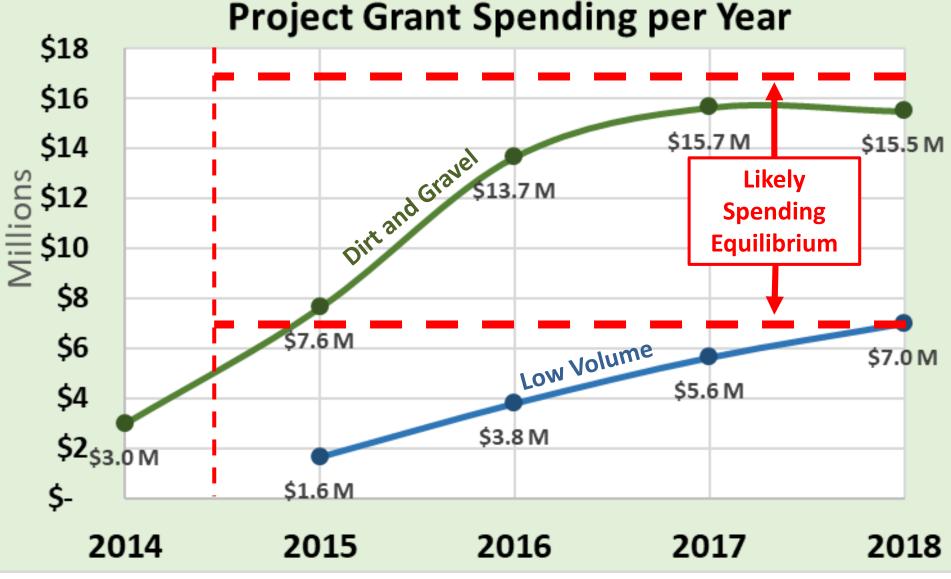
• LVR still rising, DnG was same as 2017

Hopefully...this is the reason for reduced project completion in 2018

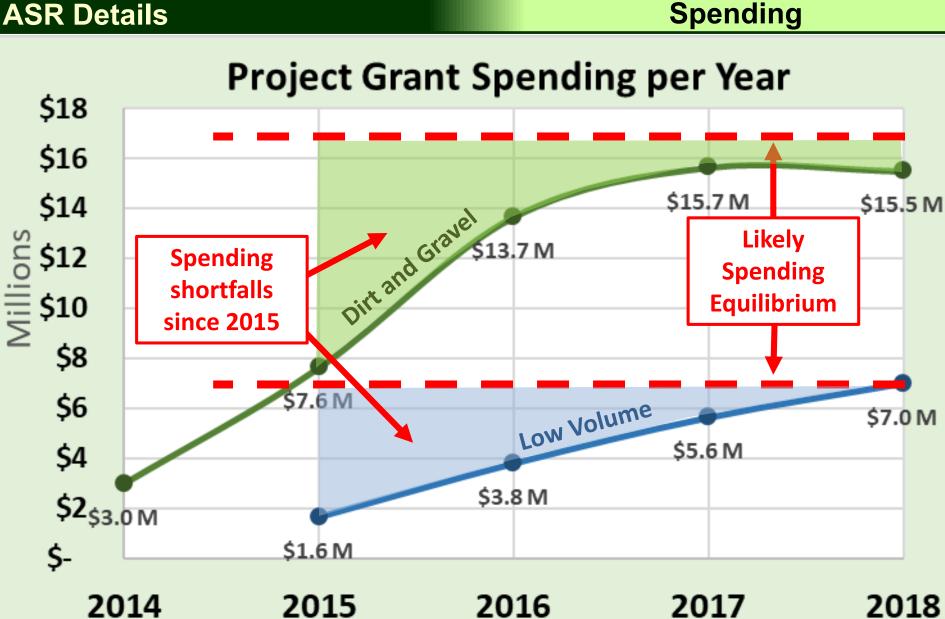


and hopefully March-June 2019 is much drier!!!

Spending

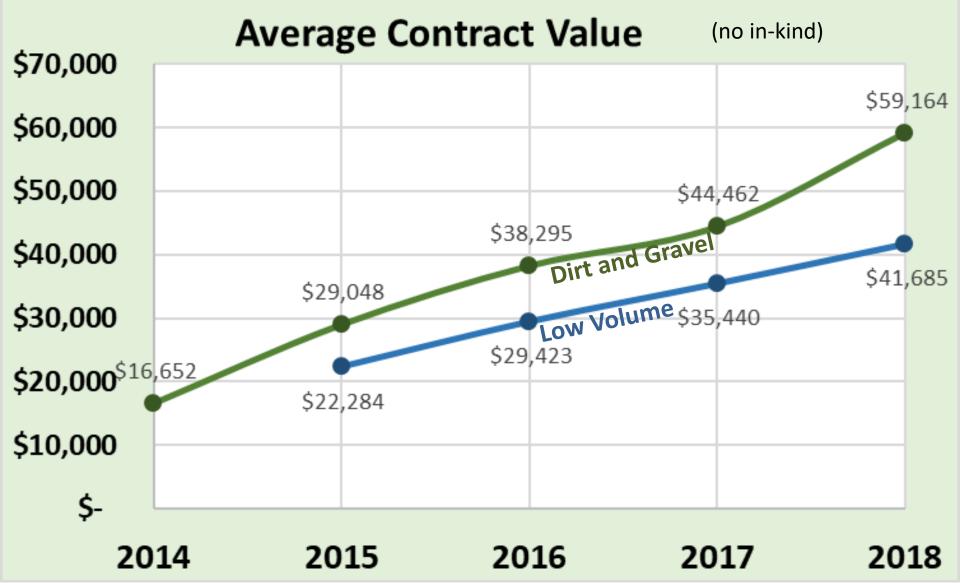


• LVR still rising, DnG was same as 2017



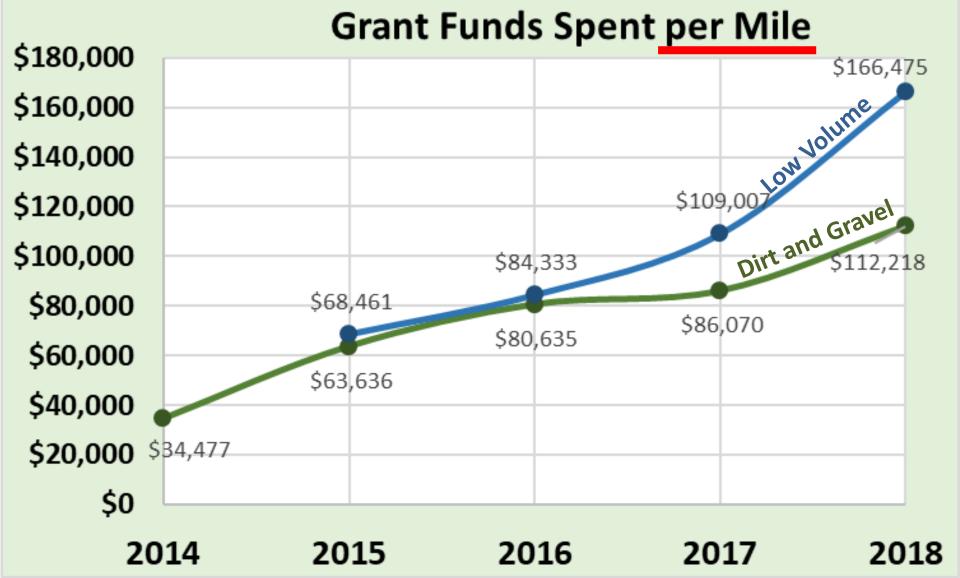
LVR still rising, DnG was same as 2017 •

Spending



- Avg DnG contract increased 104% from 2015-2018
- Avg LVR contract increased 87% from 2015-2018

Spending



• Per mile grant spending increasing rapidly

• Standalone stream crossings are major factor (big \$ in small site)

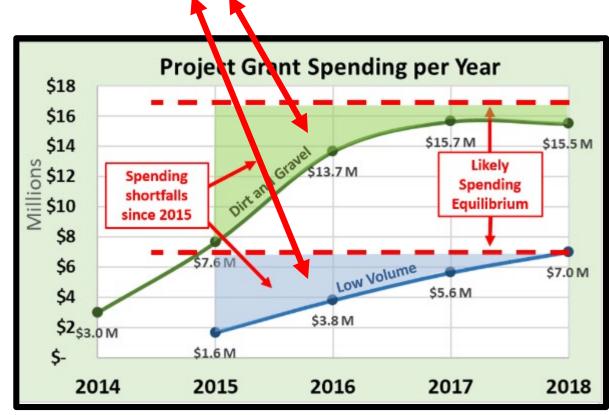
<u>Dirt and Gravel</u>: 389 Contracts, \$24.3 million committed <u>Low Volume</u>: 226 Contracts, \$12 million committed **Currently Contracted: \$36,300,000** (3/4/19)

Dirt and Gravel: 389 Contracts, \$24.3 million committed

Low Volume: 226 Contracts, \$12 million committed

Currently Contracted: \$36,300,000 (3/4/19)

~ \$15,000,000 of that is old money (past 5-year agreement)

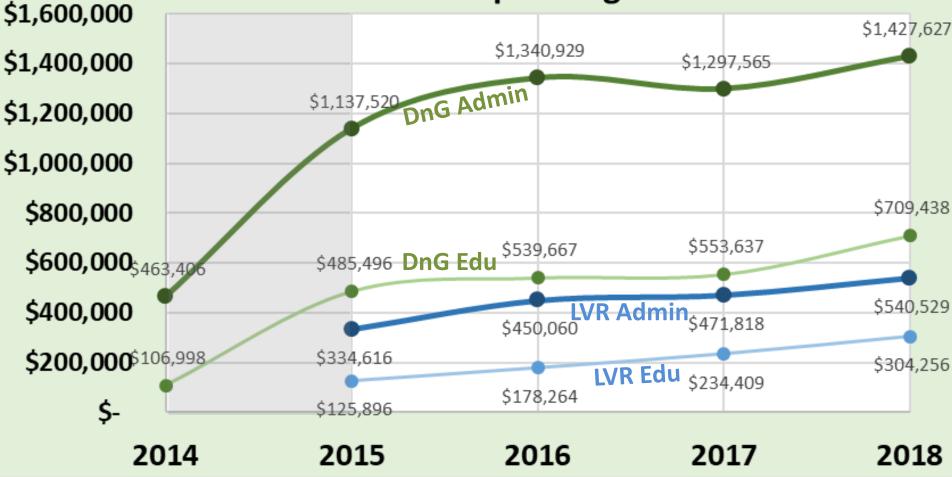


<u>Dirt and Gravel</u>: 389 Contracts, \$24.3 million committed <u>Low Volume</u>: 226 Contracts, \$12 million committed **Currently Contracted: \$36,300,000** (3/4/19) ~ \$15,000,000 of that is old money (past 5-year agreement)

116 Days left to spend funds before June 30th

Spending

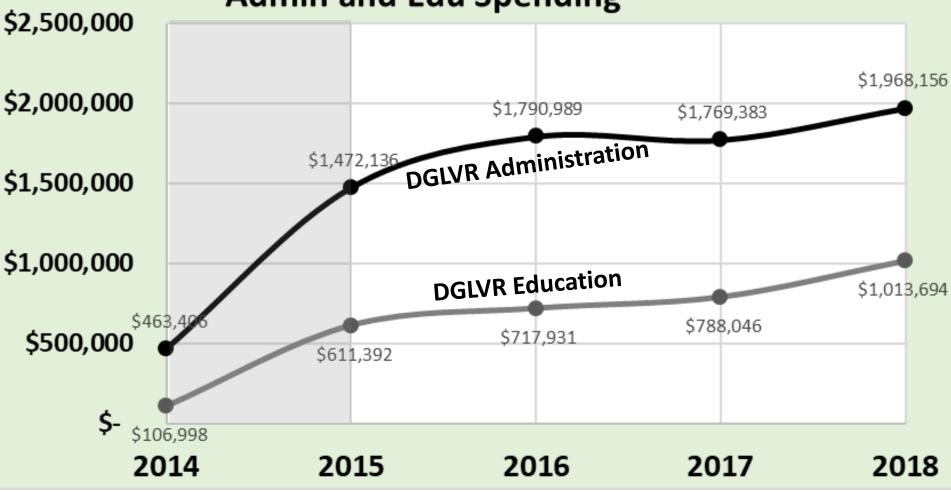
Admin and Edu Spending



- DGLVR Admin spending increased 11% in 2018
- DGLVR Education spending increased 29% in 2018

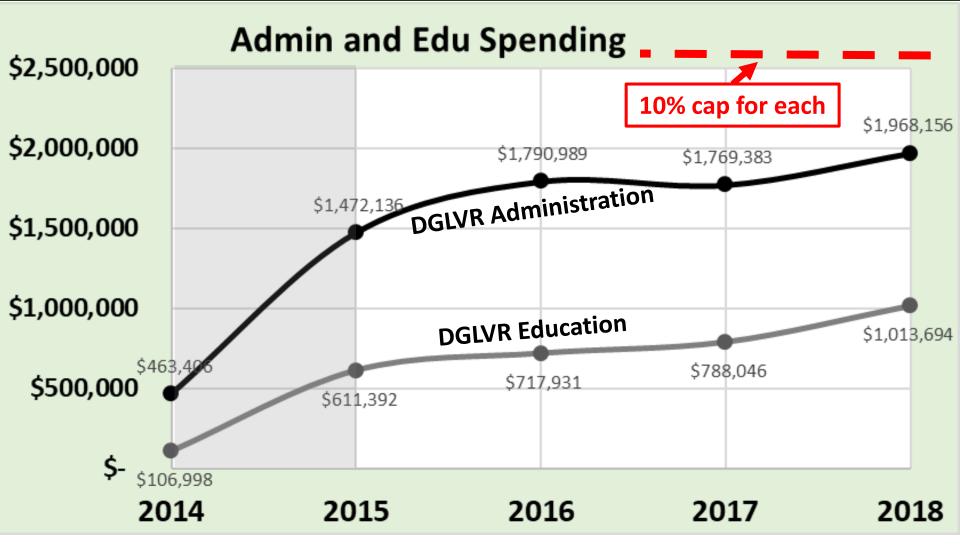
Spending

Admin and Edu Spending



- DGLVR Admin spending increased 11% in 2018
- DGLVR Education spending increased 29% in 2018

Spending

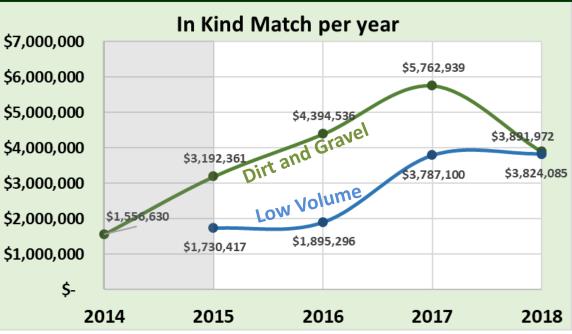


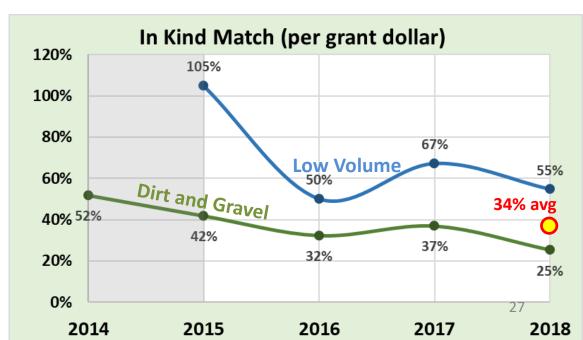
- 2018: CDs spent 7.6% on admin statewide (limit 10%)
- 2018: CDs spent 3.9% on edu statewide (limit 10%)

Spending

In-Kind

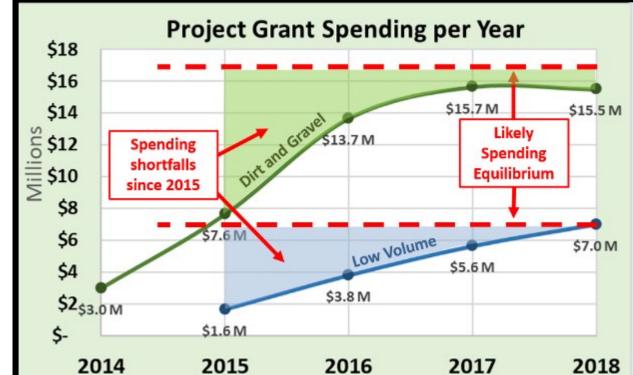
- Total contributions: \$7.7 million in 2018
- Marked decrease from 2017
- 2018 averaged \$0.34 inkind for each Program Dollar.





SPENDING Take home points

- DnG Spending held constant in 2018
- LVR spending increased, finally hit "equilibrium"
- \$36 million currently under contract (\$15M is old money)
- 116 days left to spend old money before June 30th



Get busy! Hope for good weather! Call early for assistance!

Annual Summary Report Details

Fu	inding S	ource: Dirt a	and Gravel 👻	Cour	nty:			
	Yearly :	Summary Re	port Project T	Project Totals (2015 +)				
	Year	Contracted Count	Contracted Total	Completed Count				
	2016	0	0.00	1				
	2015	3	59,943.00	2				
	2014	0	0.00	3				
	2013	0	0.00	1				
	2012	0	0.00	2				
	2011	0	0.00	2				
	2010	0	0.00	3				
	2009	0	0.00	2				
	2008	0	0.00	3				
	2007	0	0.00	3				
	2006	0	0.00	1				

• ESI	MT	rain	ings
-------	----	------	------

Pilot Travel Center

ASR Overview (2	2016/2017)	Rep
Total Committed: \$	680,012.68	All Fund
Spending Req.: \$	568,905.00	🔽 Costs ar
Difference: \$	111,107.68	ASR Cor

Project Spending



Project Deliverables

Audio also available via phone: 866-823-7699 For assistance, call: 814-865-5355

Bald Eagle State Fores Penn's Cave & Wildlife Park

Project Deliverables:

- <u>Purpose</u>: To provide a "quick summary" of some of the major deliverables reported by CDs
- More details will be included in written Annual Report.

Accuracy note:

Corrections are made each year, and some assumptions have to be made, so figures for many items may change over time.

We will be contacting CDs about updating errors, about 80 in all:

For example:

- One project reported 60 pipes installed. Was likely 2 pipes totaling 60 <u>feet</u>.
- One project reported 14 stream crossings installed. Was likely one 14' diameter opening.

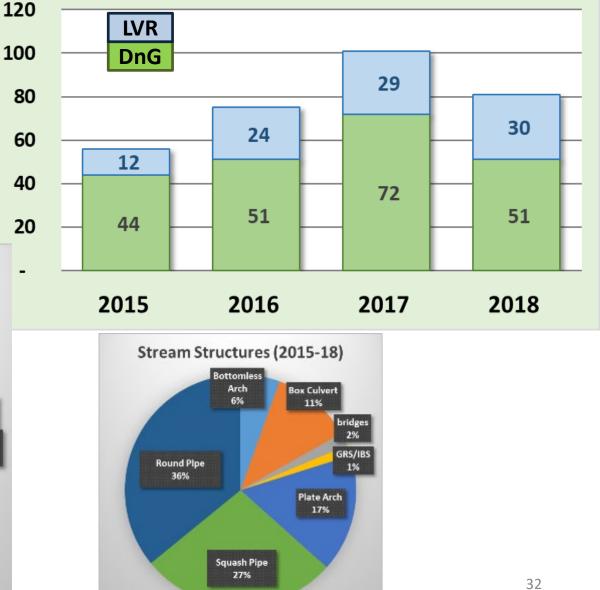
Also: deliverables include in-kind

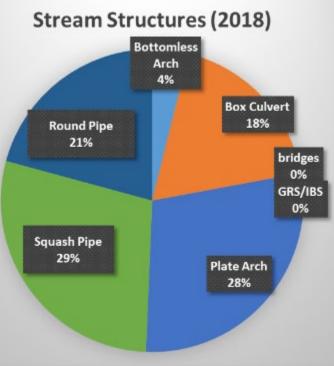
Deliverables

Stream Crossings

- Decrease from 2017
- ~80 in 2018
- Wet year?

Road/Stream Crossing Replacements





Deliverables

Drainage Crosspipes:

- Similar to 2017 numbers
- More replacements than new on LVRs

In 2018 alone:

~4.4 miles of new pipe ~ 2.9 miles of pipe replaced (assuming 30' avg length)



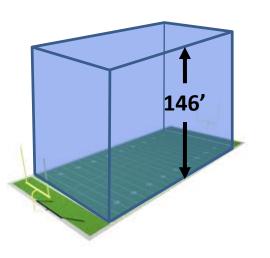


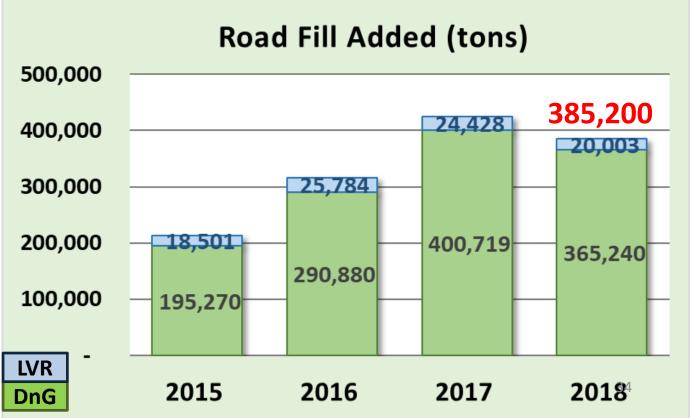
Deliverables

Road Fill Added:

- Slight decrease from 2017
- Under-used in LVR

In 2018 alone: Would cover the playing surface of a football field <u>146' deep</u>





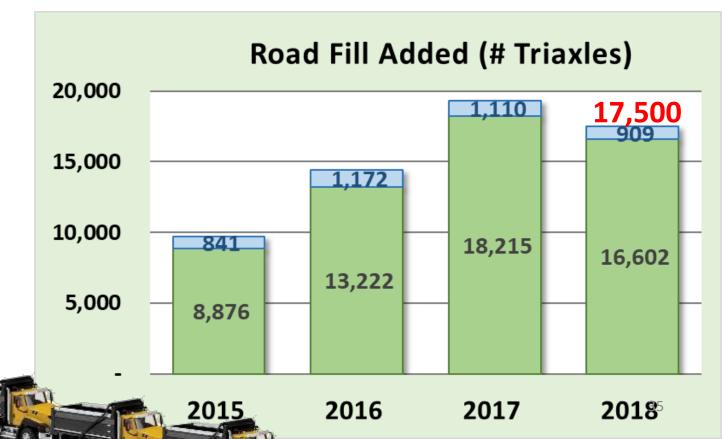


Deliverables

Road Fill Added:

- Slight decrease from 2017
- Under-used in LVR





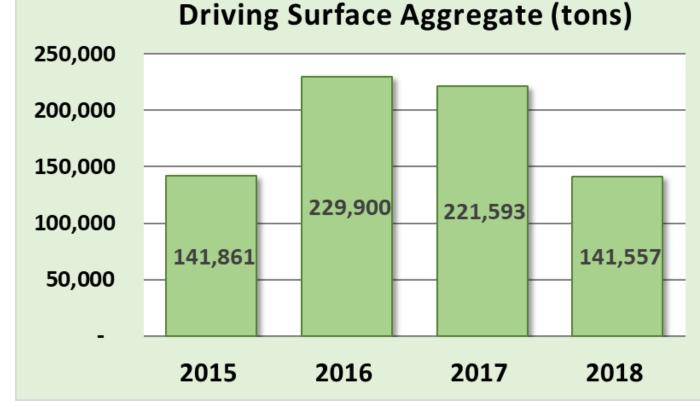
In 2018 alone: <u>83 miles</u> of triaxle trucks, bumper to bumper

Driving Surface Aggregate:

- Decrease from 2017
- In 2018:
 - -~56 Miles of road

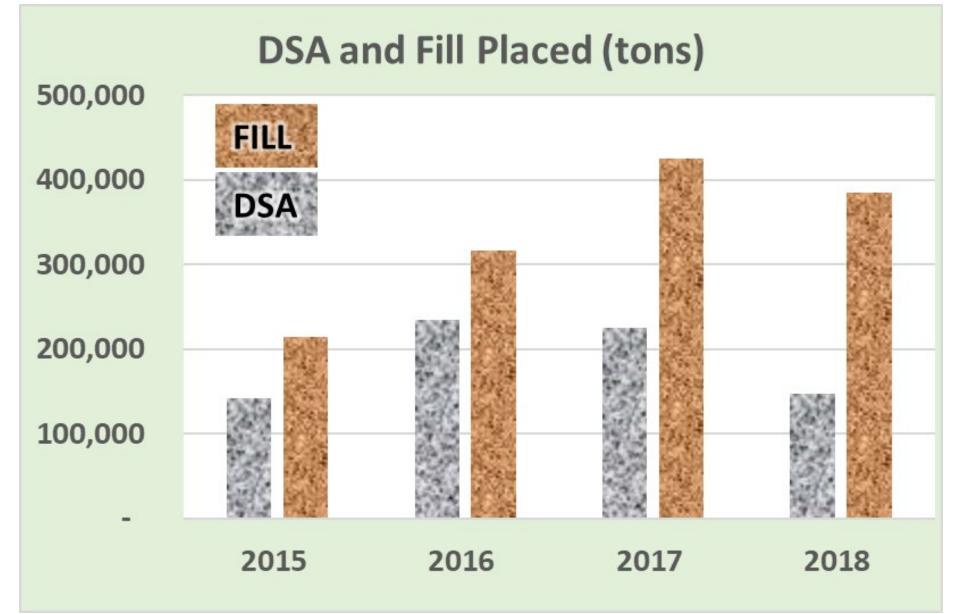


In 2018 alone: 141,557 tons @ \$25-\$30 a ton = \$3.5-\$4.5 million on DSA



Deliverables

Trends: More fill than DSA 2nd year in a row!

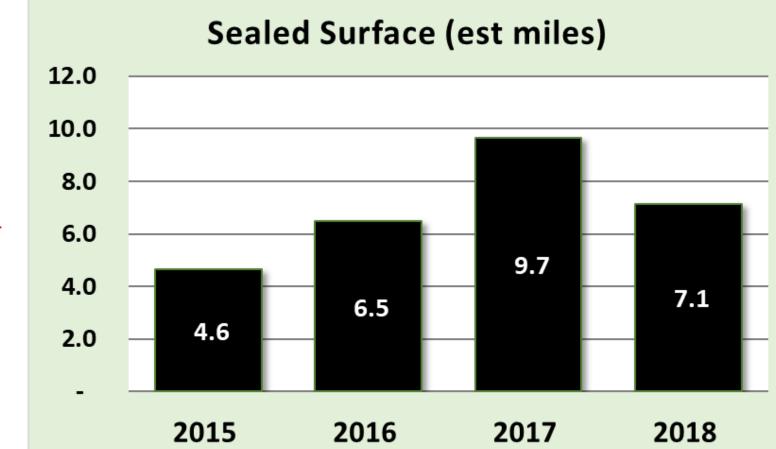


Deliverables

Paving (LVR Only):

• Minor expense





Note some of this was funded as inkind

Deliverables Take Home:

- 81 less projects reported complete in 2018
- Most deliverables steady or down slightly
- Wet weather likely (hopefully) delayed completion of many projects
- Hope for a dry spring and early summer!
- Need help: ask early, going to be busy 4 months!

Deliverables

More details in 2018 annual report,

available this Spring.

Let us know if you have any questions or suggestions for analysis of spending or deliverables.



Interested in compiling data like this and more for your county?

- You already have the power!
- Join tomorrow's webinar for a walkthrough of data and analysis potentials already built into your GIS system.

	ource: Dirt	and Gravel 🔻	S Cour	nty:		0 🖪		?	
Yearly S	Summary R	eport Project 1	Totals (2015	+) Project Tota	als (pre-201	5) All Contracts	Export	to C	SV
Year	Contracted Count	Contracted Tota	Completed Count	Completed Total	Limestone	Administration	Education		
2017	0	0.00	0 0	0.00	0.00	0.00	0.00		
2016	0	0.00	2	12,023.00	15.50	1,200.00	250.00		
2015	0	0.00) 3	56,100.25	15.50	2,000.00	1,500.00		
2014	1	12,134.00) 1	11,365.00	0.00	0.00	0.00		
2013	1	450.00) 1	10,000.00	0.00	0.00	0.00		4
2012	0	0.00	0 0	0.00	0.00	0.00	0.00		T